





Proven programme – new pull-out, huge selection

The new TANDEM full extension with integrated TIP-ON offers the usual options. From a short nominal length of 250 mm to a long nominal length of 600 mm, you will always find the right solution for you. The load bearing class of 30 kg also remains the same. You can choose between the locking device or hook and peg feature depending on your individual assembly preferences.



Fewer components – less effort, extensive functionality

The TANDEM full extension with integrated TIP-ON makes everything easier and is also more cost-effective. Thanks to the reduced number of components, the runner system takes up less space in your storage area. You also save time on assembly and installation, enabling you to benefit from both reduced effort and the extensive functionality of Blum motion technology.



Easy to open – enhanced convenience for a better quality of living

Experience a high quality of living – for example with easy-to-open handle-less fronts. The integrated TIP-ON mechanical opening support system guarantees the familiar Blum quality of motion. A light touch is all it takes to open the drawer. Thanks to synchronisation, you can touch almost anywhere to open, even the corners on the front.

With synchronisation – practical all the way

To open, touch lightly anywhere on the front – in the centre or to the side. A concealed synchronisation linkage connects the runners, giving TIP-ON a large trigger range.







Easy installation – quickly install or remove

As TIP-ON is already integrated into the TANDEM runner, no additional parts are required. This also means that less effort is involved in installation and removal. As is the case with all TANDEM variants, you can choose between the locking device or hook and peg feature – both of which feature easy adjustment and a practical lift-off stop. No adapters are required for the self-explanatory installation of the single-piece synchronisation linkage that can be cut to size.

Services and assembly devices – precise, practical and professional

We offer services and assembly devices to complement the TANDEM full extension runner system with integrated TIP-ON. We support you along the entire process chain: our E-SERVICES help you to plan, design and choose products around the clock. In addition to drilling and insertion machines, we also offer special drilling templates for furniture production, such as for TANDEM with the hook and peg feature or for the TANDEM front adjuster.

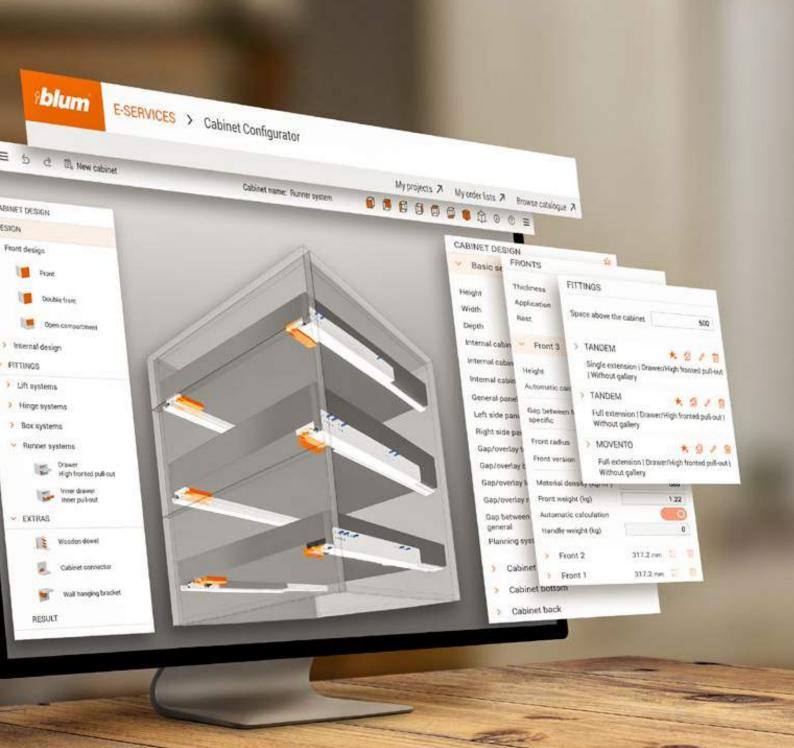


Product Configurator www.blum.com/productconfigurator











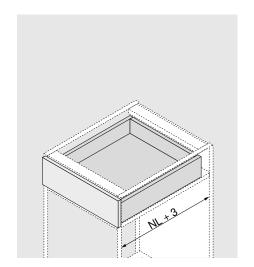
Cabinet Configurator www.blum.com/cabinetconfig



560H locking device feature - full extension - integrated TIP-ON



- Concealed TANDEM full extension for wooden drawers with a panel thickness of 11 to 16 mm
- Includes integrated TIP-ON motion technology the mechanical opening system
- Low-friction cylindrical nylon rollers ensure a feather-light glide
- Tool-free height adjustment via a locking device
- Tool-free integrated front tilt adjustment
- Integrated tool-free depth adjustment
- Recommendation: optional TIP-ON synchronisation for secure triggering even with wide fronts



Ordering information

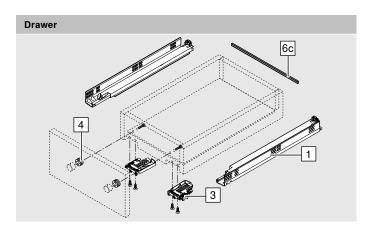
1	Runners left/right		
	Nominal length NL mm	Load bearing capacity 30 kg	
	250	560H2500T	
	270	560H2700T	
	300	560H3000T	
	320	560H3200T	
	350	560H3500T	
	380	560H3800T	
	400	560H4000T	
	420	560H4200T	
	450	560H4500T	
	480	560H4800T	
	500	560H5000T	
	520	560H5200T	
	550	560H5500T	
	600	560H6000T	
Integrated TIP-	ON		

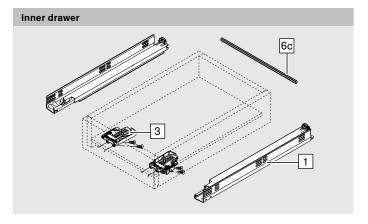
3	Locking device left/right	
	Nylon/zinc	
	Orange	T51.1700.04
	With height adjustment	
	Order left and right	

Accessories

4	Front adjuster	
	Nylon	
	Natural	295.1000

6c	TIP-ON synchronisation linkage		
	Cabinet width KB (mm)	Version	
	Up to 1200	Profile linkage	T57.1140S
	For cutting to size We recommend the use of a synchronisation linkage for every cabinet width. Cutting dimensions: internal cabinet width LW – 31 mm		

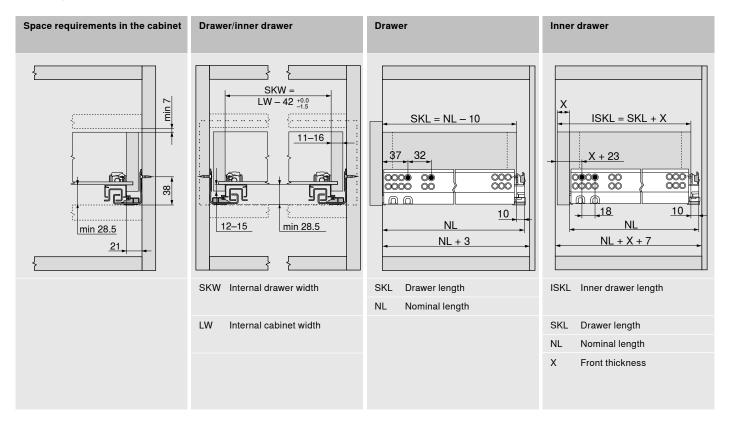




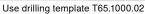


560H locking device feature - full extension - integrated TIP-ON

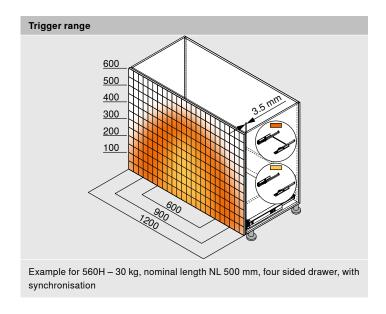
Planning







Use drilling template T65.1000.02

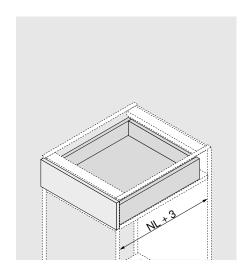




561H hook and peg feature - full extension - integrated TIP-ON



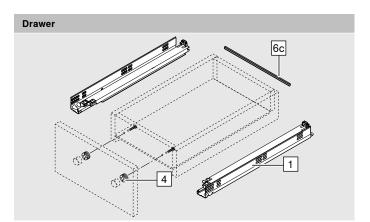
- Concealed TANDEM full extension for wooden drawers with a panel thickness of 11 to 16 mm
- Includes integrated TIP-ON motion technology the mechanical opening support system
- Low-friction cylindrical nylon rollers ensure a feather-light glide
- Lift-off stop, height adjustment and front tilt adjustment integrated
- Integrated tool-free depth adjustment
- Recommendation: optional TIP-ON synchronisation for secure triggering even with wide fronts



Ordering information

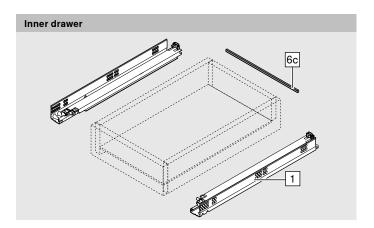
1	Runners left/right	
	Nominal length NL mm	Load bearing capacity 30 kg
	260	561H2601T
	285	561H2851T
	310	561H3101T
	335	561H3351T
	360	561H3601T
	385	561H3851T
	410	561H4101T
	435	561H4351T
	460	561H4601T
	485	561H4851T
	510	561H5101T
	535	561H5351T
	560	561H5601T
Integrated TIP-	ON	

6c	TIP-ON synchronisation linkage		
	Cabinet width KB (mm)	Version	
	Up to 1200	Profile linkage	T57.1140S
	We recommend the	use of a synchronisa internal cabinet widt	· ·



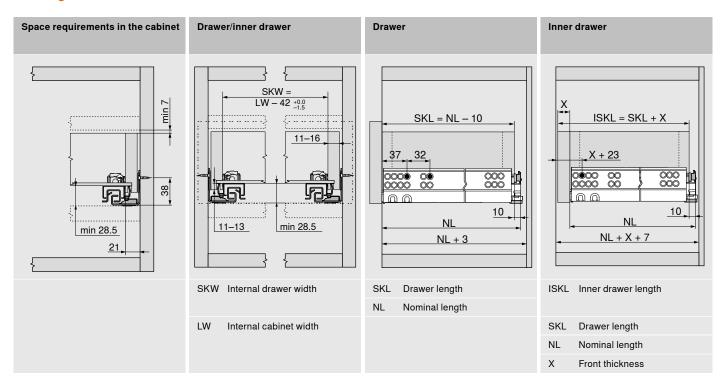
Accessories


4	Front adjuster	
	Nylon	
	Natural	295.1000

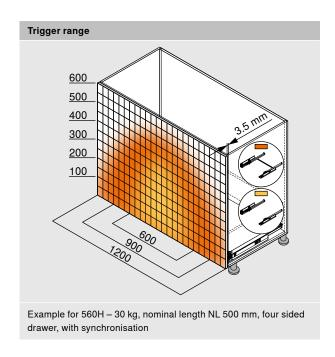


561H hook and peg feature - full extension - integrated TIP-ON

Planning






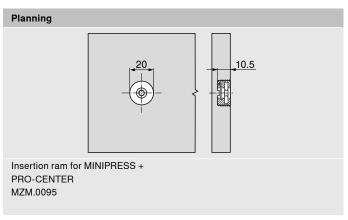


Drawer assembly				
12 ·	Nominal length NL (mm)	Peg X2 (mm)	Lift-off stop X1 (mm)	
1	260	205	185	
	285	220	200	
	310	230	242	
	335	245	257	
	360	275	287	
	385	285	297	
	410	300	344	
	435	310	354	
	460	335	379	
	485	350	394	
	510	360	436	
	535	375	451	
	560	405	481	



Accessories





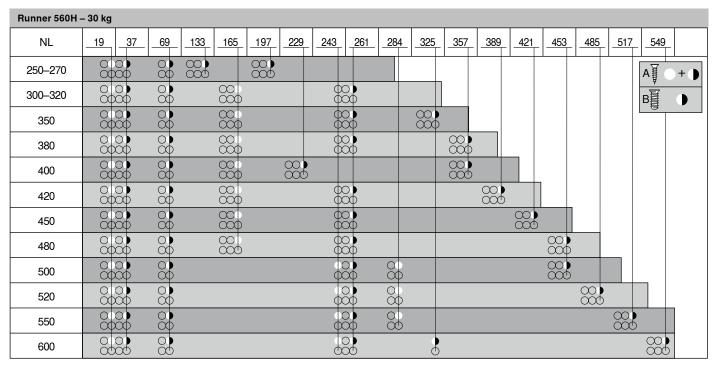


Further information on the pull-out shelf lock can be found in EP-552 Pull-out shelf lock

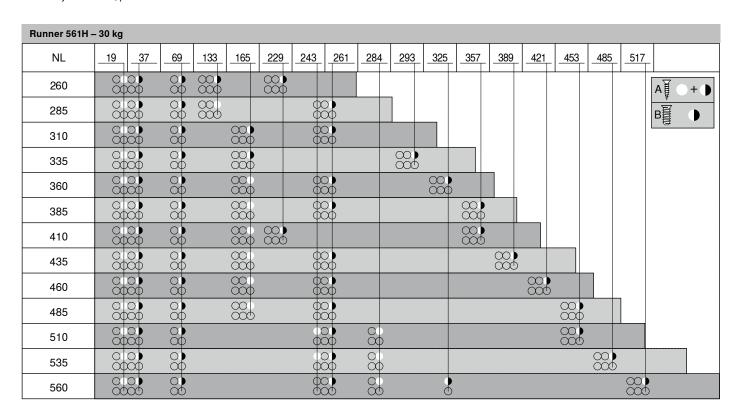


Back fixing bracket for pull-out shelves without pull- out shelf lock	
Nylon Natural	T51.7000.01

Attachment of runners 560H/561H



- NL Nominal length
- A Chipboard screw Ø 4 x 15 mm
- B System screw, part number 661.1450.HG



- NL Nominal length
- A Chipboard screw Ø 4 x 15 mm
- B System screw, part number 661.1450.HG



Further information on installation, adjustment and removal can be found at: www.blum.com/a_tandem







Quality of living

We would like you to enjoy greater convenience and functionality when using furniture.



Product range

Everything from a single source: our wide range of products allows you to keep up with today's and tomorrow's trends.



Inspiration

We monitor global trends and strive to create the solutions of tomorrow. We like to share our insights with you.



Innovation

We stay in motion. Curiosity and pioneering spirit drive us to develop new products and services for you.



Services

We support your daily operations with customised services tailored to your processes.



Quality

We continuously strive to improve our products, services and ourselves.



Trust

We take responsibility for partnerships, our employees, society and the environment. Julius Blum started our journey in 1952 with horseshoe studs. Today we supply innovative fittings to customers in over 120 countries.

Blun.

Julius Blum GmbH Furniture Fittings Mfg. 6973 Höchst, Austria Tel.: +43 5578 705-0

Fax: +43 5578 705-44 E-mail: info@blum.com

www.blum.com

Our sites in Austria, Poland and China are certified to the international standards mentioned below. Our site in the USA is certified to ISO 9001.

Our site in Brazil is certified to ISO 9001, ISO 14001 and ISO 45001.







